



LANXESS – KeplerCheuvreux German Corporate Conference 2023

Prepared for stormy times and ready to deliver!

Matthias Zachert, CEO Frankfurt, January 16th, 2023

Safe harbor statement



The information included in this presentation is being provided for informational purposes only and does not constitute an offer to sell, or a solicitation of an offer to purchase, securities of LANXESS AG. No public market exists for the securities of LANXESS AG in the United States.

This presentation contains certain forward-looking statements, including assumptions, opinions, expectations and views of the company or cited from third party sources. Various known and unknown risks, uncertainties and other factors could cause the actual results, financial position, development or performance of LANXESS AG to differ materially from the estimations expressed or implied herein. LANXESS AG does not guarantee that the assumptions underlying such forward-looking statements are free from errors, nor does it accept any responsibility for the future accuracy of the opinions expressed in this presentation or the actual occurrence of the forecast developments. No representation or warranty (expressed or implied) is made as to, and no reliance should be placed on, any information, estimates, targets and opinions contained herein, and no liability whatsoever is accepted as to any errors, omissions or misstatements contained herein, and accordingly, no representative of LANXESS AG or any of its affiliated companies or any of such person's officers, directors or employees accepts any liability whatsoever arising directly or indirectly from the use of this document.

Agenda

- 1 Executive summary Q3 2022 and outlook
- 2 Portfolio: What we achieved & path forward
- 3 Managing our weak spots
- 4 **Performing in Sustainability**
- 5 Financial and business details Q3 2022



Q3 2022: Specialty businesses perform while inflationary energy prices continuously challenge



Strategic and financial highlights

- First quarter with contribution from IFF's microbial control business
- HPM / Advent JV set-up on track:
 - Management team and business structure announced
 - Large number of merger clearances already received (e.g. US, Chinese and Brazilian authorities)
- Sales increase of 38% driven by pass-through of inflated input costs
- EBITDA pre improved to €240 m (vs €229 m in PY)
- Exceptional financial gain (~€83 m) from settled interest rate hedges* overcompensates operational exceptionals (€35 m) on EPS level
- Operating cash flow impacted by inflationary and seasonal increase in inventories



^{*}Settled interest rate pre-hedges as issuance of new €500 m bond in Nov 2022 is no longer planned

LANXESS Group: Improved EBITDA pre due to portfolio effect despite lower volumes



Price pass-through and portfolio contribute

[€ m]	Q3/2021	Q3/2022	Δ	9M 2021	9M 2022	Δ
Sales	1.581	2.185	38%	4.422	6.115	38%
EBITDA pre	229	240	5%	643	755	17%
Margin	14,5%	11,0%		14,5%	12,3%	
CAPEX	98	98	0%	241	249	3%

			Portfolio +10%	
Total +38 %				
Q3 Sales	vs. PY			

- Significant sales increase in all segments price-driven, supported by portfolio and FX
- Lower volumes mainly due to softer demand
- Higher EBITDA pre resulting from strong contribution of Specialty Additives and Consumer Protection
- Full pass-through of inflated raw material and energy costs; lower volumes impact margins

MSCI ESG recently confirmed LANXESS AA rating – the second highest category

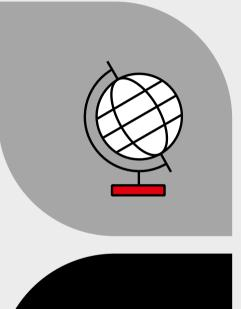


LANXESS ESG Rating History	Remarks from MSCI assessment
MSCI	
ESG RATINGS	 Carbon emissions: LANXESS carbon intensity (CO₂/sales)
ΑΑΑ	significantly lower than industry average
AA AA	• Toxic Emissions & Waste: LANXESS initiatives to reduce
A	toxic emissions and waste include aggressive targets
BBB BBB BBB	 Water Stress: LANXESS takes strong efforts to reduce water use relative to peers
BB	
В	 Corporate Governance: LANXESS scores in the highest category with strong practices
CCC	category with strong practices
AUG ´18 AUG ´19 OCT ´20 JUN ´21 OCT ´22	

LANXESS ranks among the top 3 companies world-wide in the diversified chemicals industry

FY 2022: Guidance corridor narrowed





Current view on economy

- Volatile and uncertain energy and raw material costs development
- Increasing pressure from general inflation on global demand, price pass-through becomes more challenging
- Additional burden on demand due to anticipated customer destocking



LANXESS outlook

FY guidance: EBITDA pre expected in €900 – 950 m corridor

Agenda

- 1 Executive summary Q3 2022 and outlook
- 2 Portfolio: What we achieved & path forward
- 3 Managing our weak spots
- 4 **Performing in Sustainability**
- 5 Financial and business details Q3 2022



Targeted acquisitions in Consumer Protection boost specialty character of LANXESS portfolio









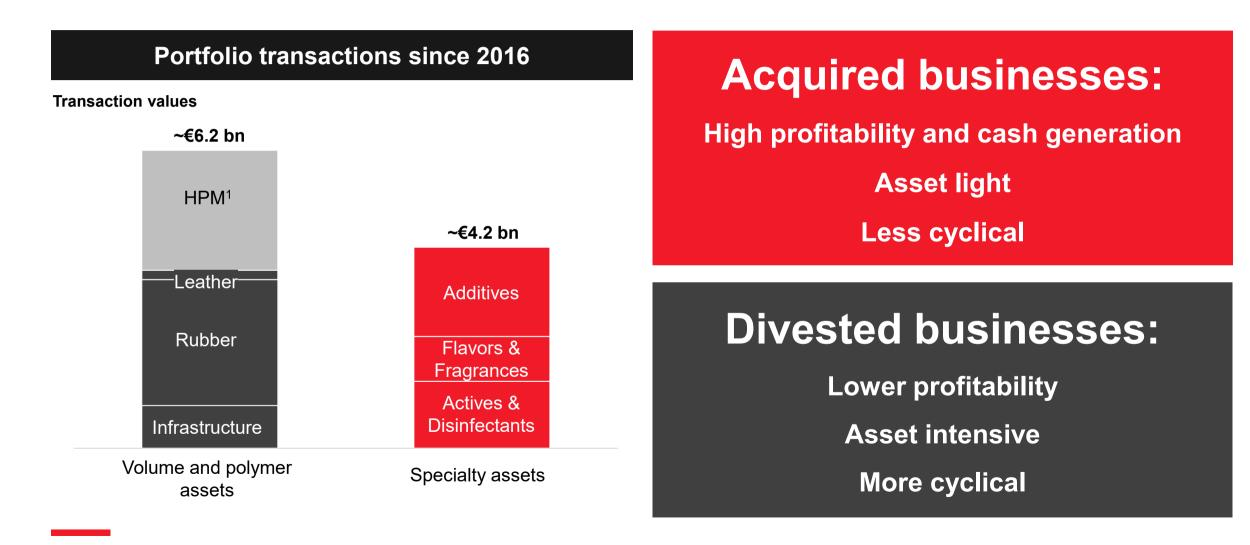


- Secular growth
- High profitability
- Asset light & strong cash conversion
- Complementary to existing business (thus, high synergies)
- CO₂ light



LANXESS portfolio transformed towards a true specialty chemicals player

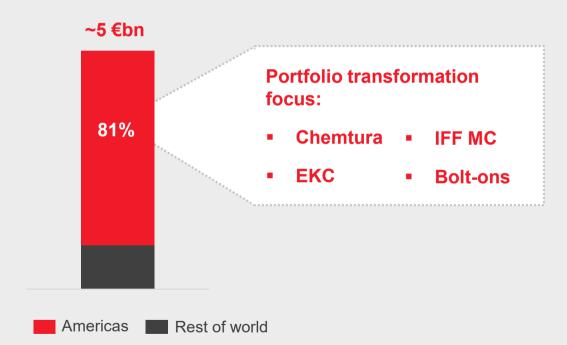




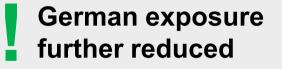
Portfolio transformation increased US footprint...



Growth CAPEX and M&A spending since 2017¹



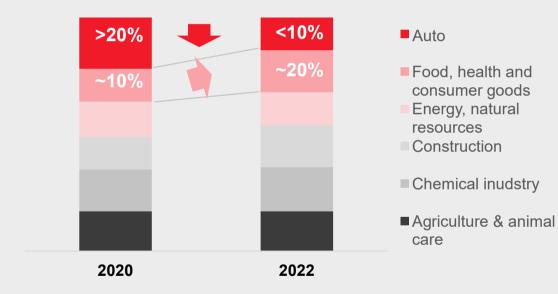
Strengthened Americas asset footprint



...and led to a more balanced end-market exposure



Balanced end-market exposure¹



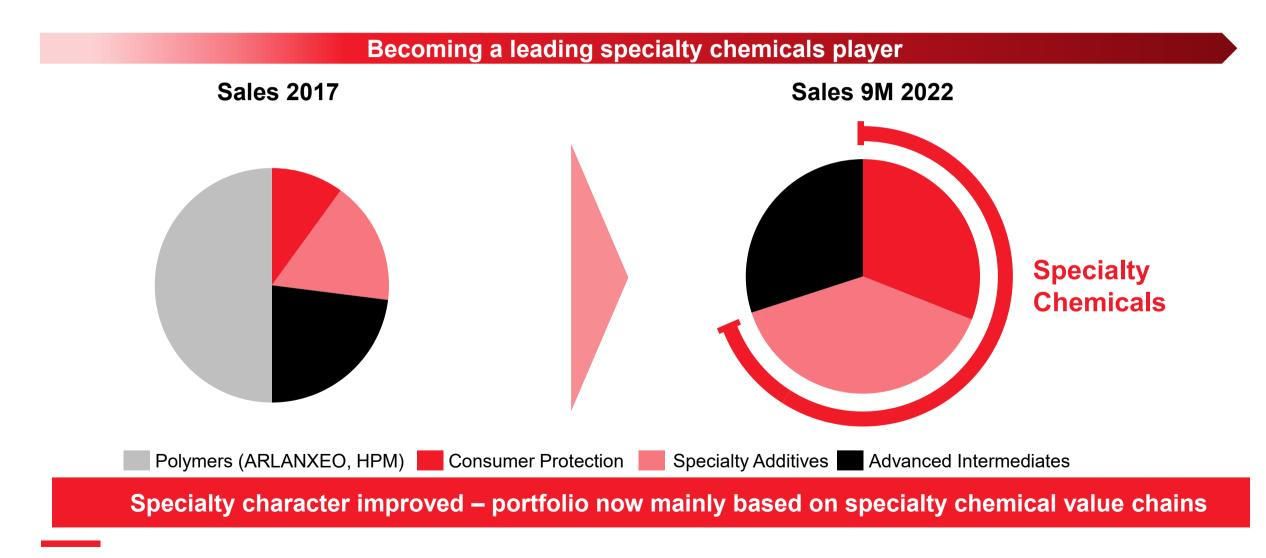


Higher portion of end-consumer focused markets

12 ¹ Pro forma sales split including IFF contribution and excluding HPM business

Specialty character substantially increased – portfolio transformation concluded (for the time being)





Portfolio framework: Two growth-focused platforms – financed by a stable backbone



Consumer Protection	Specialty Additives	Advanced Intermediates
Growth	Stable backbone	
% of group EBITDA pre ¹	~30%	~30%

Complexity reduced; Consumer Protection will stand for ~40% of EBITDA pre

Updated order of segments underlines new focus



Consumer Protection



- Material Protection Products
- Flavors & Fragrances
- Saltigo
- Liquid Purification Technologies

Specialty Additives



- Polymer Additives
- Lubricant Additives
- Rhein Chemie

Advanced Intermediates



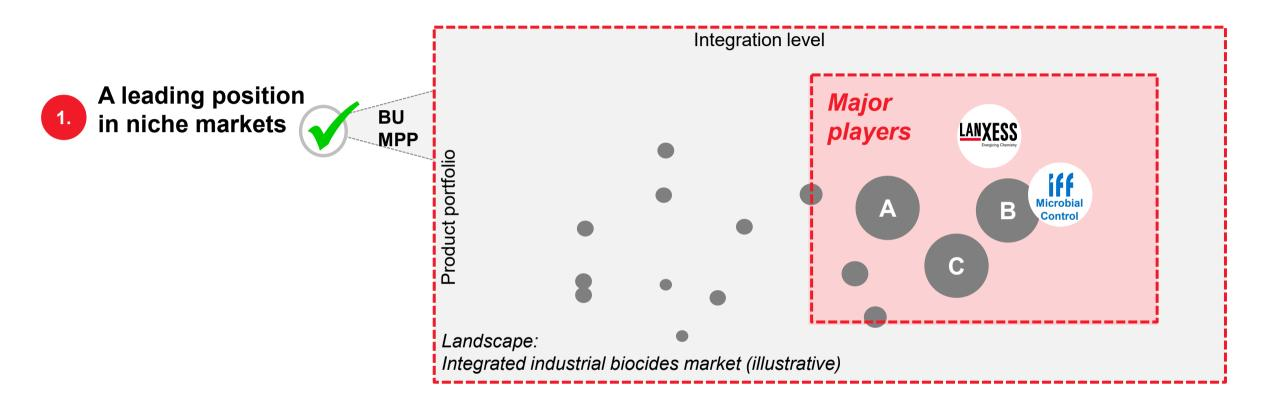
- Advanced Industrial Intermediates
- Inorganic Pigments

2

3

All businesses in Consumer Protection are champions in their field

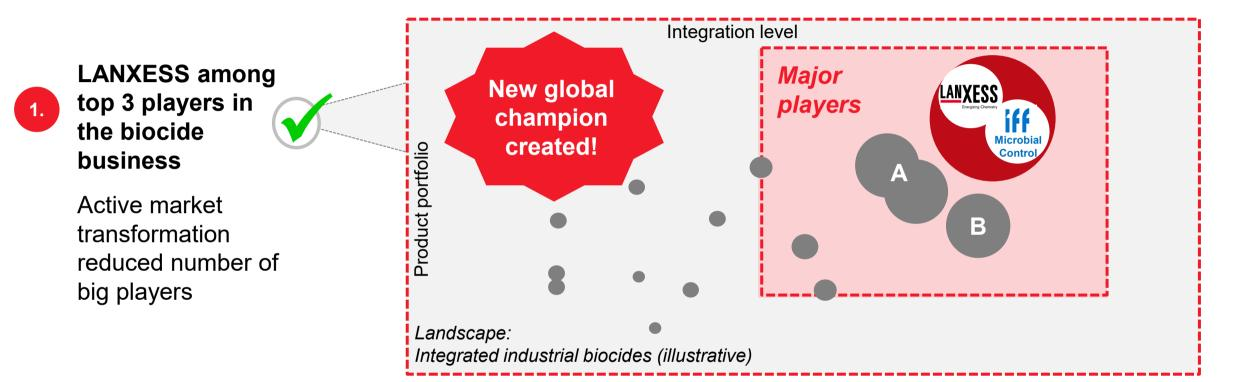




LANXESS actively transformed microbial control market

Active market transformation created a strong global position in 'Microbial Control'

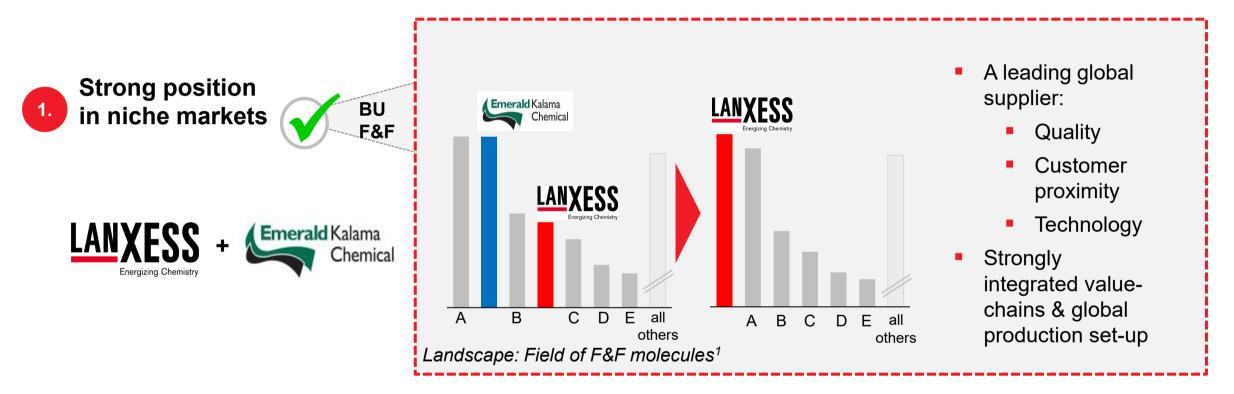




LANXESS formed top player in transformed market with strong underlying growth

LANXESS created a new global champion in Flavors & Fragrances





LANXESS created a strong player in the field of Flavors & Fragrances

¹ Illustrative and simplified, segment positioning in terms of revenue, approximate figures based on IHS, Markets & Markets custom report, LANXESS own research

LANXESS with global reach in Flavors & Fragrances





LANXESS expanded on existing position in attractive F&F market

Acquired businesses: Focus on integration and stability for the foreseeable future







Performing well

- Closed August 2021
- Earnings development in line with expectations



in progress

Reaching full potential of envisaged earnings level in 2024-25

- Management team and corporate culture established
- Business undermanaged in the past
- Catch-up on price increases underway

Consumer Protection businesses well positioned to exploit strong growth trends in their markets



Strong secular 2. growth driven by underlying trends



Strong growth in Home & Personal care

Water quality & scarcity



Consumer preference for "milder" solutions



awareness

Consumer Protection well placed to deliver – even in difficult environment



	Strong position	Product technology intensity	Profit potential 2023
Material Protection Products	Among Top 3	High	Growth
Flavors & Fragrances	Among Top 3	High	Stability to growth
Saltigo	Among Top 3 in agro custom synthesis	High	Growth
Liquid Purification Technologies	Among Top 3	High	Stable

Specialty Additives: Driving segment to full potential



Consumer Protection Spec

- Material Protection Products
- Flavors & Fragrances
- Saltigo
- Liquid Purification Technologies

Specialty Additives



- Polymer Additives
- Lubricant Additives
- Rhein Chemie

Advanced Intermediates

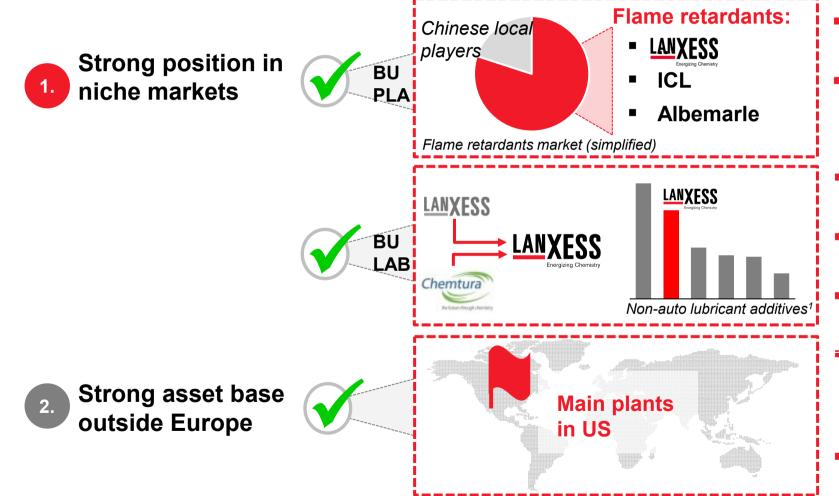


- Advanced Industrial Intermediates
- Inorganic Pigments

2

Specialty Additives: Leading positions, strong US asset base and major trends driving GDP growth





 Major players account for the largest part of the business

 Western players better positioned to cope with high regulatory standards

Market transformation driven by Chemtura acquisition

 LANXESS with one of the broadest product portfolios

Strong in non-auto lubricants additives

 Backward integration into one of few Bromine sources globally – Arkansas site: 2nd highest concentration and well positioned in industry cost curve
 Lubricants: majority of plants also in US

¹ Simplified, approximate figures based on Kline Global Lubricant Additives, LANXESS own research

Specialty Additives to exploit strong positions and show stable development in potential recession



	Strong position	Product technology intensity	Profit potential 2023
Polymer Additives	Among Top 3	High	Below very high level
Lubricant Additives	Among Top 3	High	Stability to growth
RheinChemie	Among Top 3	Medium	Stability

Advanced Intermediates as stable backbone




Consumer Protection



- Material Protection Products
- Flavors & Fragrances
- Saltigo
- Liquid Purification Technologies

Specialty Additives



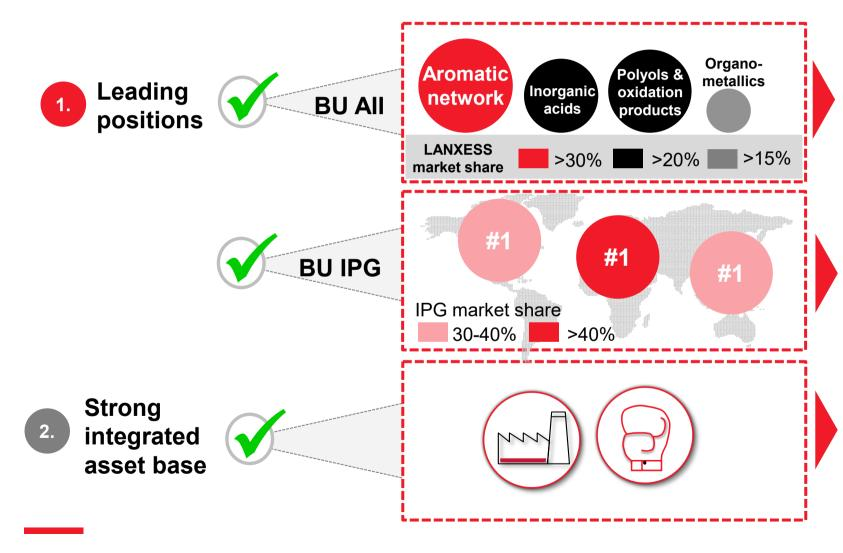
- Polymer Additives
- Lubricant Additives
- Rhein Chemie

Advanced Intermediates



- Advanced Industrial Intermediates
- Inorganic Pigments

Advanced Intermediates: Strong market positions and process technology as strong base for LANXESS growth



- Strong market share in majority of businesses
- Sole local supplier in Western World e.g. for majority of Aromatic Network products
- IPG with strong position around the world, above 40% market share in Europe
- Cost and technology leader in irreplaceable asset network
- IPG: Globally largest production capacity
- Current energy downside: Predominantly Germany based

Advanced Intermediates well positioned but energy situation in Germany will likely weigh on 2023 results



	Strong position	Product technology intensity	Profit potential 2023
Adv. Industrial Intermediates	Leading in Western World	High in process technology	Below
Inorganic Pigments	# 1 globally	High in process technology	Below

Now the imperatives are the following for LANXESS!





Our businesses have higher profitability potential in a normal business environment



Path to profitability recovery and underlying expansion

Consumer Protection

- Contribution from specialty business EKC and IFF MC
- Total synergy generation of up to €55 m

Specialty Additives

- Growth in specialty niches supports margin increase
- Product and portfolio pruning
- Further support from easing logistics

Advanced Intermediates

- Completed debottlenecking measures allow for substantial utilization increase when demand returns
- No additional growth CAPEX needed

>20% EBITDA pre margin potential



16-18% EBITDA pre margin potential

Underlying profitability expected to grow significantly – support from easing of inflation

Portfolio framework well balanced and positioned for the future




	Consumer Protection	Specialty Additives	Advanced Intermediates
Portfolio role	Growth	Growth	Stability
Growth profile	GDP+	~GDP	~GDP
Way forward	Organic growth, synergies & innovation	Organic growth & innovation	Operational excellence & efficiencies
Growth capex relevance	\checkmark	✓	Projects already implemented / on-stream
Market position	Strong	Strong	Strong

Additional value

opportunities

Engineering plastics Joint Venture is a powerful additional value driver





HPM is a strong business

- + Among top 5 players globally
- + Reliability through backward integration
- + Strong technology position in PA6, PBT and Tepex
- + Customer proximity via global compounding network
- High auto exposure
- Most volatile business in portfolio

Rationale for Engineering plastics JV

- + Very complementary regional set-up
- + Very complementary industry exposure
- Strengthening technology and sustainability position
- + Highly synergistic

Closing and carve-out process fully on track



Engineering Plastics JV	Management appointed	 CEO: Calum MacLean - over 30 years in the chemical industry Mixed management team: Senior executives from LXS & DSM as well as an experienced external CFO 	
LANXESS Energizing Chemistry BUHPM	Carve-out & merger control process	 Shareholders' Committee to represent all parties to the transaction HPM carve-out completed, DSM business was already carved out Financing guaranteed by Western global banks Large number of merger clearances already received (including from European Union, US, Chinese and Brazilian authorities) 	
DSM Engineering Materials	Value generation	 First cash-in of at least €1.1bn in H1 2023 will support LXS deleveraging Synergy realization is major value driver LANXESS to hold 35-40% in global player 	

Focus on cash-in and deleveraging while driving synergies and value upside!

Additional value drivers: Strategic projects making progress





All projects with good progress: Potential additional upside for LANXESS

35

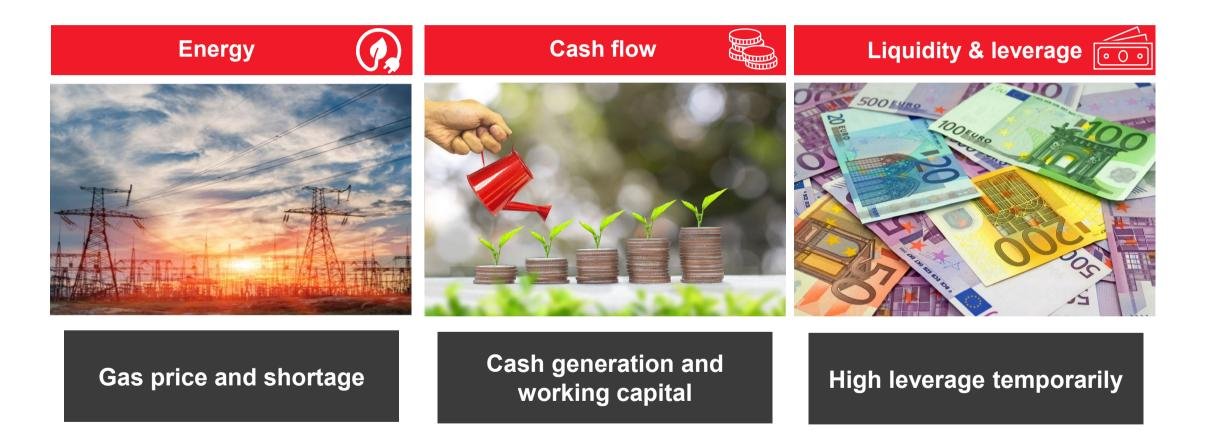
Agenda

- 1 Executive summary Q3 2022 and outlook
- 2 Portfolio: What we achieved & path forward
- 3 Managing our weak spots
- 4 **Performing in Sustainability**
- 5 Financial and business details Q3 2022



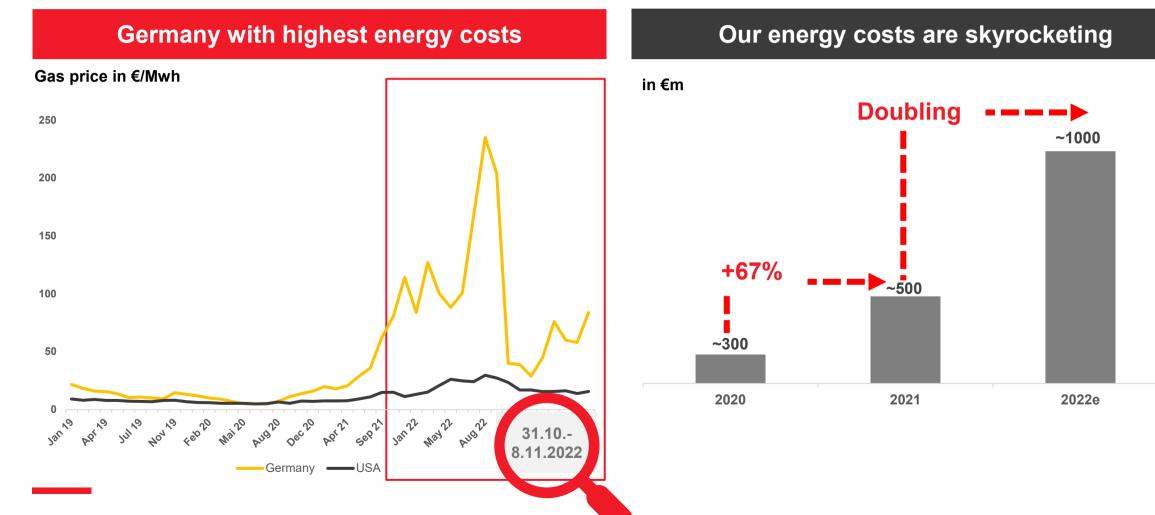
We are managing our weak spots – LANXESS prepared for "high wind sailing"





Escalation of gas price primarily affecting our German assets



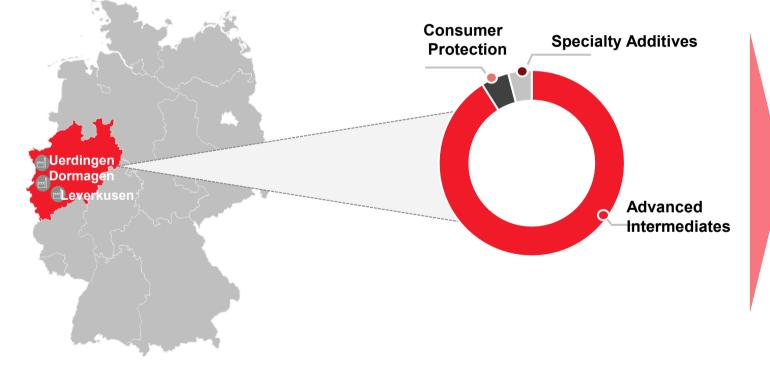


Advanced Intermediates (BU All and IPG) consume the vast majority of energy in Germany



Sites with highest energy consumption





Businesses in segment Advanced Intermediates are energy intensive and have a high asset footprint in Germany

Energy costs in Consumer Protection and Specialty Additives of less relevance

Successful price pass through in 2022



2022 price increases reflect full pass on of raw & energy costs

Change in prices of cost lines YoY¹ in €m FY 2021 YTD 2022 Pricing catch-up Pricing gap

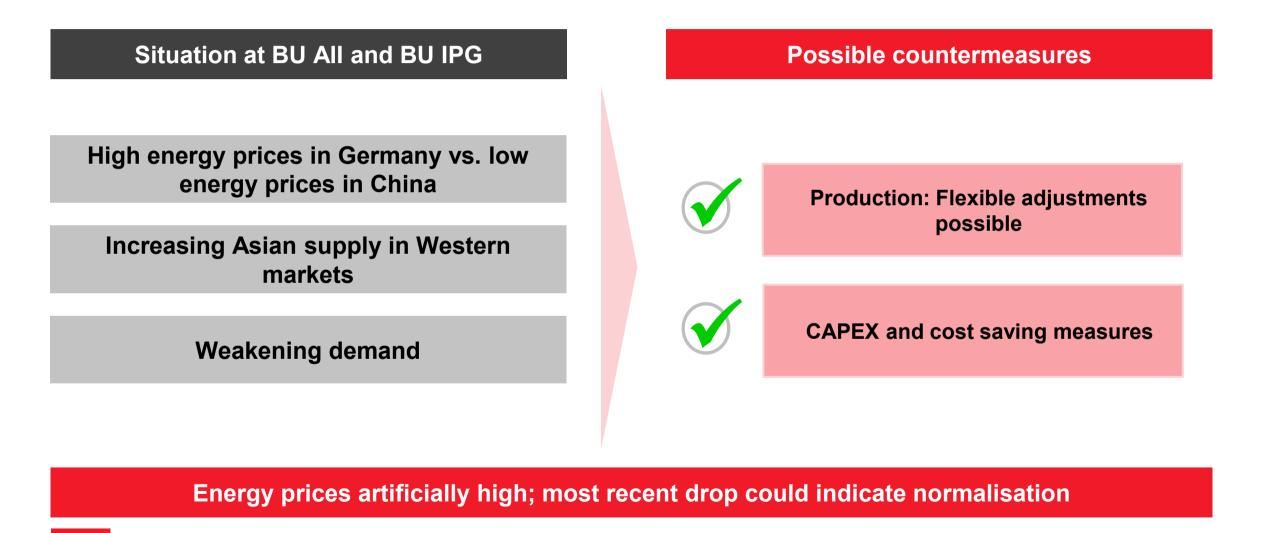
Sales Prices Raw material cost effect Energy costs effect

- In 2021 raw material prices fully passed on and started to pass on energy costs
- YTD 2022 full pass through of raw and energy cost inflation; catch up of price pass on in 2021
- Q3 2022 still fully passed on at group level but shortfall in segment Advanced Intermediates
- Countermeasures for Q4 prepared

Pricing power proven in a challenging environment which, however, is getting more difficult

Environment becoming more challenging especially for segment Advanced Intermediates





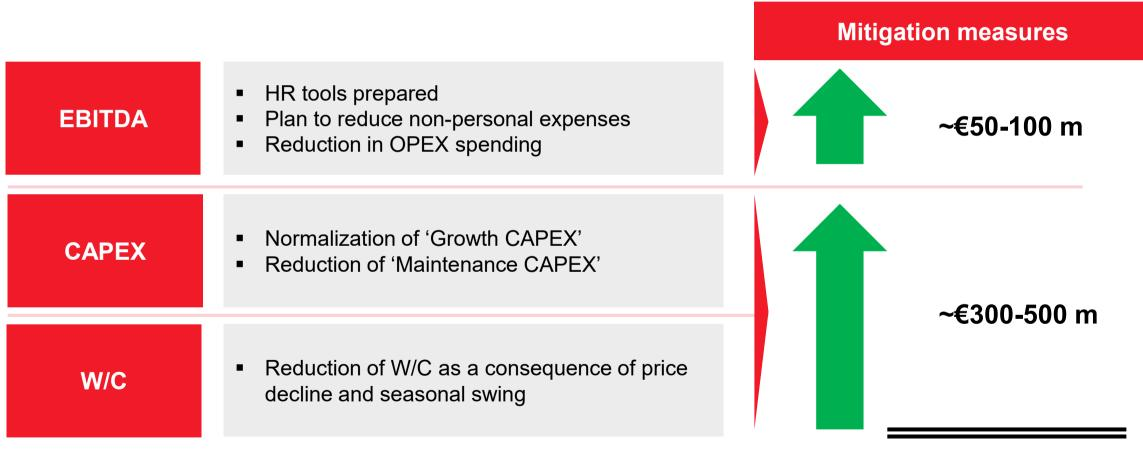
A potential gas shortage in Germany could be managed



	Taskforce	 Joint taskforce with Chempark players (Currenta, Bayer, Covestro) Weekly calls and emergency plans prepared Our plants are primarily supplied by Dutch and Norwegian gas
	Measures at hand	1 Mode of operation: Adjusted steering of Currenta's energy generation to optimize gas consumption (implemented at short notice) Measures mitigating
		2 Mobile steam generators: Availability of oil-based steam generators
		3 Fuel switch: Possibility to use coal boilers instead of gas boilers in the short term and renewables medium-term
		 Rental of back-up boilers to use alternative energy sources No electricity production; gas only used for steam production
	-	oday, limited concerns about "physical" gas shortage

Measures to support free cash flow in the next 12 months

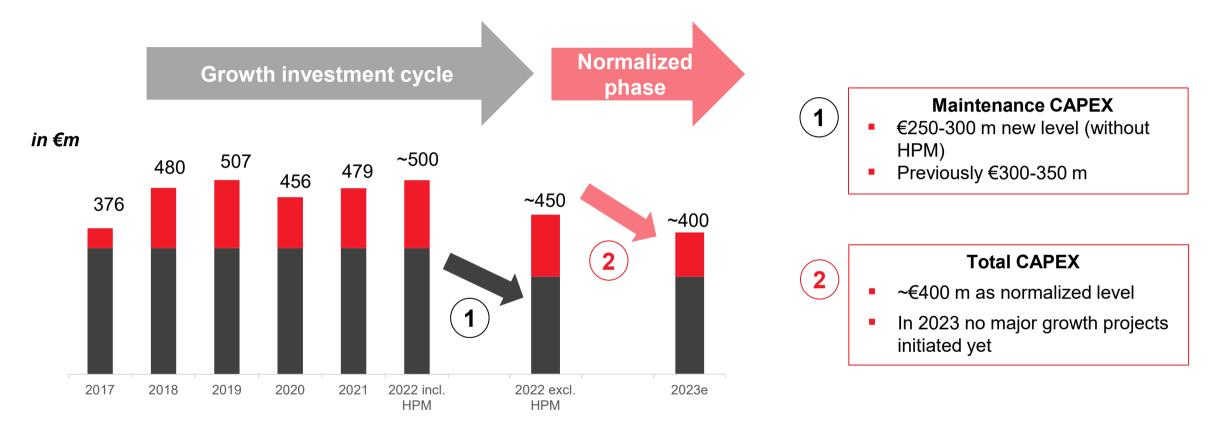




~€350-600 m

Lower CAPEX after completion of growth investment cycle and HPM exclusion





■ Maintenance Capex ■ Grov

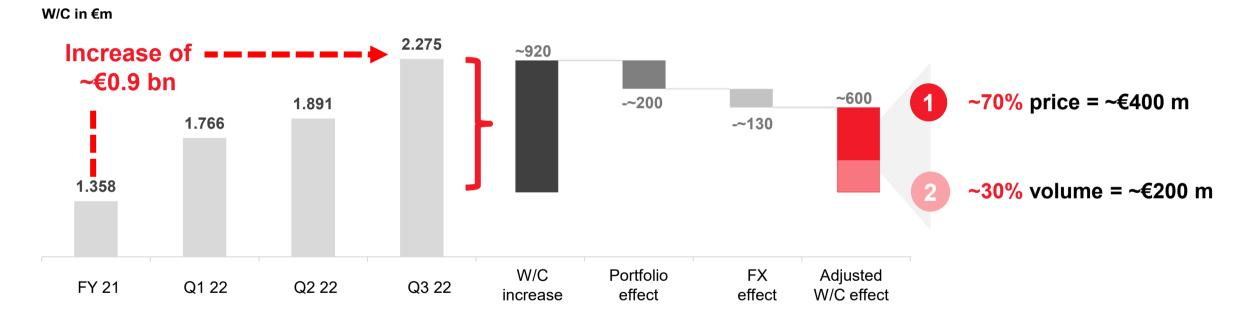
Growth Capex

Lower CAPEX profile reflecting focus on lean assets

Working Capital outflow in 2022 mainly driven by energy and raw material price inflation







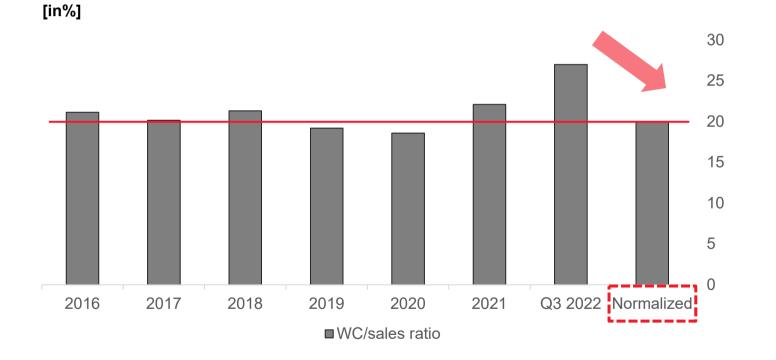
Substantial increase in working capital driven by price effects

Cash relief from working capital expected in upcoming quarters



Development of W/C KPIs reflect inflationary environment

Drivers for cash relief



Price:

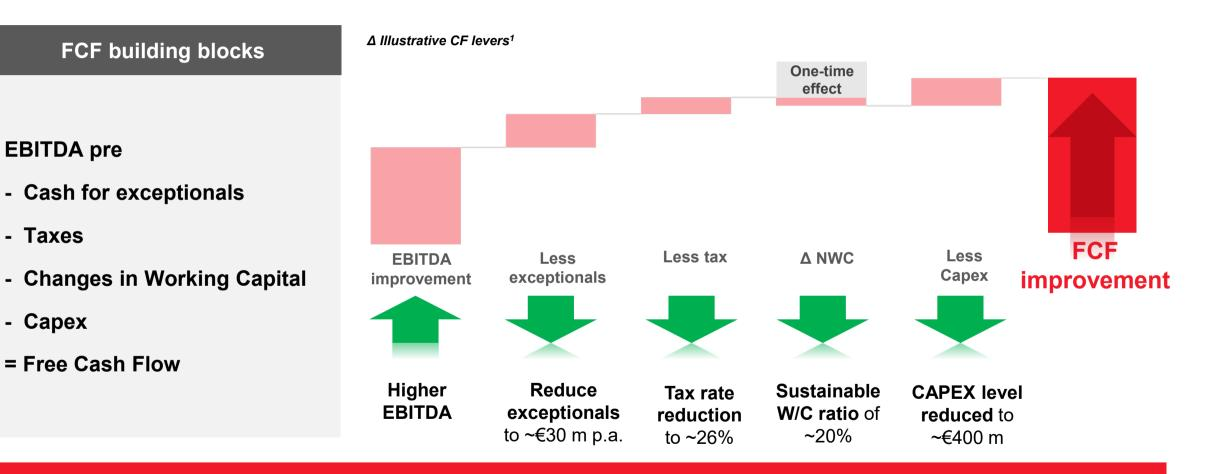
- Raw material costs are expected to decline from peaks in Q3 2022
- Energy costs in Germany down from peak in Q3 2022, but still very volatile

Volume:

- Logistic constraints expected to ease in 2023
- Seasonal effect in Q4

W/C ratio to normalize at ~20% of sales

Working on additional levers to improve cash flow longer-term



Eneraizina Chemistr

Solid cash flow generation potential of LANXESS medium-term

Throughout all crises we secured our Investment Grade Rating



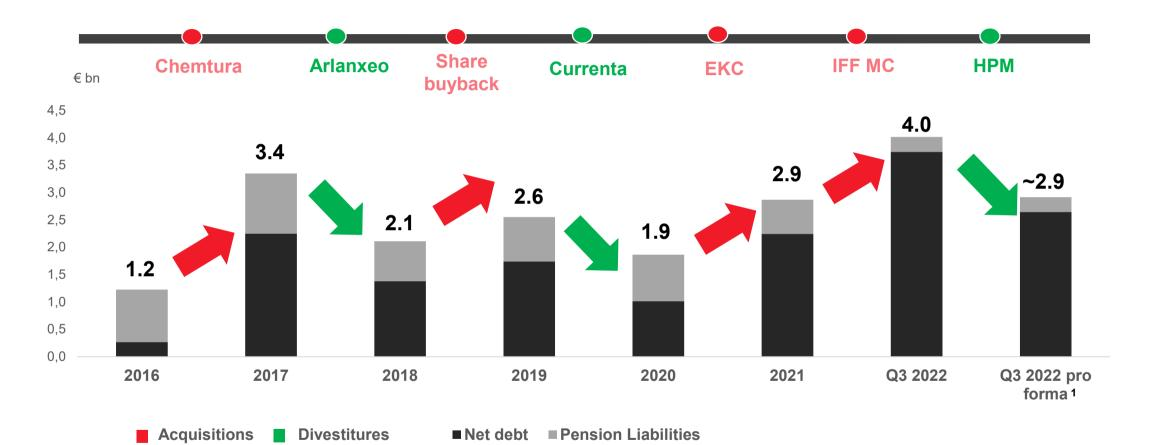
	Financial crisis 2008/2009	"Rubber crisis" 2013/2014	Covid pandemic 2020/2021	Gas crisis 2022
Moody's	Baa2 (stable)	Baa2 (negative)	Baa2 (stable)	Baa2 (stable)
S&P Global Ratings	BBB (stable)	BBB (negative)	BBB (stable)	BBB (negative)
FitchRatings	BBB (stable)	BBB (negative)		
SCOPE			BBB ⁺ (stable)	BBB ⁺ (stable)

Maintaining solid investment grade rating is key

LANXESS decided to not continue to have three rating agencies in December 2022 due to cost sensitivity. Therefore, S&P rating was withdrawn in January 2023

Proceeds from HPM transaction will reduce leverage significantly





Rating agencies support our de-leveraging plan and confirmed investment grade rating

¹ Illustrative leverage ratio reflecting HPM Cash in but no further operational improvements

Net debt defined as net debt incl. total financial assets; pension liabilities defined as pension obligation minus pension assets minus deferred tax assets

Agenda

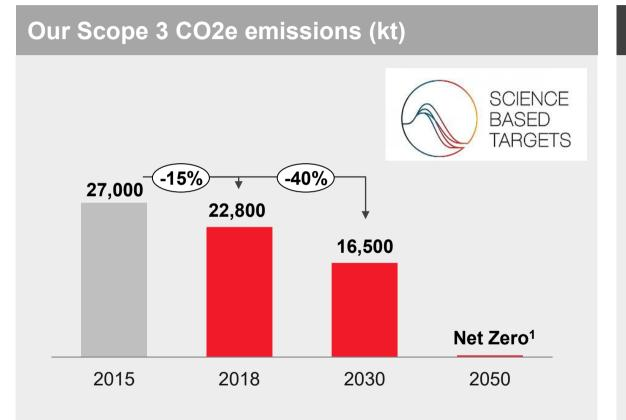
- 1 Executive summary Q3 2022 and outlook
- 2 Portfolio: What we achieved & path forward
- 3 Managing our weak spots
- 4 **Performing in Sustainability**
- 5 Financial and business details Q3 2022



We have recently enhanced our climate strategy with our new "Net Zero Value Chain" program



NET ZERO\VALUE CHAIN



Our Road to Net Zero

Make use of sustainable raw materials

- Launch of "Net Zero Sourcing" program
- Supply agreements on renewable raw materials

Transition to green logistics

- Increase transportation asset utilization
- Optimize freight transport modes

Offer low-carbon and climate-neutral products

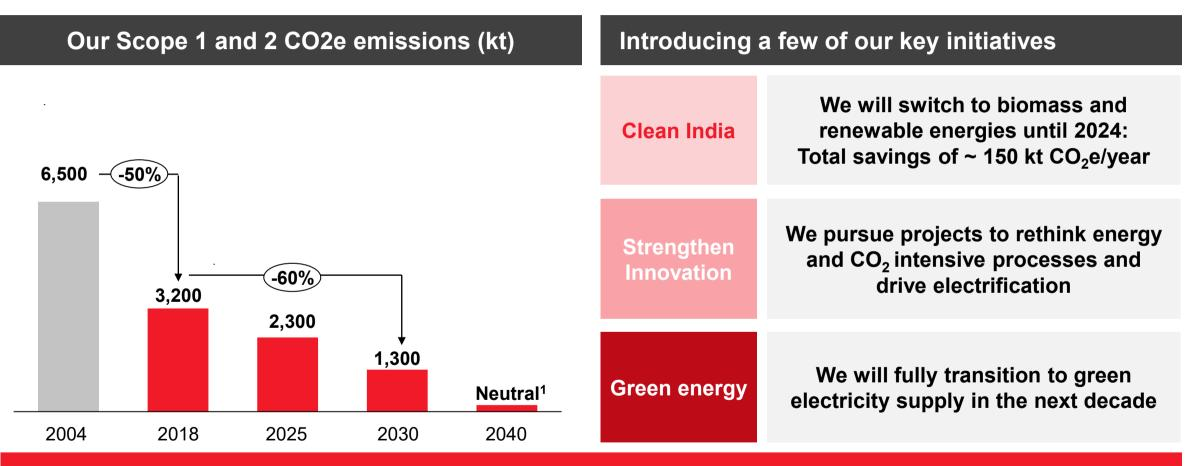
- Brand "Scopeblue" for low carbon / circular products
- Transparency by certified carbon footprints

We are one of few chemical companies following an overall 1.5°C pathway, validated by SBTi!

Emissions related to Scope 3. | 2030 target will be adjusted after HPM deconsolidation in 2023 ¹ "Net zero" will be achieved by a combination of positive and negative emissions during the life-cycle.

Our projects to reduce Scope 1 and 2 emissions are on track





We are among top performers within the chemical industry

Emissions related to Scope 1 and Scope 2. Targets for 2025 and 2030 excluding BU HPM joint venture

52

Leading the way in climate protection makes good business sense





Our climate pathway compared to important frameworks Global climate pathway¹ - EU "Green Deal" climate pathway² German industry climate pathway³ LANXESS climate pathway⁴ 100% 0% 1990 2004 2018 2030 2040 2050

53

Business Case

- Investments in state-of-the-art climate protection technologies enhance asset values
- Higher energy efficiency means reduced energy consumption
- Reduced costs of emission allowances
- LANXESS ahead of stricter regulation
- Commitment to climate protection makes LANXESS preferred partner for customers

¹Based on ClimateActionTracker 1.5°C pathway | ²Based on Green Deal of European Parliament | ³Based on AGORA "Klimaneutrales Deutschland 2045" ⁴ "LANXESS Climate Neutral 2040" pathway (scope 1+2)

Leading ESG rating providers honor our performance





We are rewarded for our efforts on sustainability that go beyond the must-haves



¹ Score date: October 21, 2022. Final announcement of DJSI membership will take place on December 9, 2022. | CSA = Global Corporate Sustainability Assessment

Agenda

- 1 Executive summary Q3 2022 and outlook
- 2 Portfolio: What we achieved & path forward
- 3 Managing our weak spots
- 4 **Performing in Sustainability**
- 5 Financial and business details Q3 2022





Advanced Intermediates: Earnings held back by high German energy prices

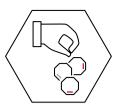


Lower volumes due to softer demand

[€ m]	Q3/2021	Q3/2022	Δ	9M 2021	9M 2022	Δ
Sales	492	642	30%	1.410	1.842	31%
EBITDA pre	80	65	-19%	241	226	-6%
Margin	16,3%	10,1%		17,1%	12,3%	
CAPEX	30	23	-23%	78	60	-23%

Price Volume +30% -6%		•••••
To Q3 Sales vs. PY	otal +	30 %

- Sales increase on pass-through of higher raw material prices, partly compensating also for energy costs in both BUs, positive FX effect
- Volumes held back by softer demand, especially for BU IPG from the construction industry
- EBITDA pre and margin impacted by high German energy prices and higher freight costs



Specialty Additives: Strong EBITDA growth despite weaker volumes



Earnings supported by strong US footprint

[€ m]	Q3/2021	Q3/2022	Δ	9M 2021	9M 2022	Δ
Sales	605	792	31%	1.690	2.286	35%
EBITDA pre	102	121	19%	265	391	48%
Margin	16,9%	15,3%		15,7%	17,1%	
CAPEX	30	34	13%	70	71	1%

Price	Volume	FX	Portfolio
+23%	-7% -	+12	* +3
	То	otal -	+31%
Q3 Sales	vs. PY		

- Higher sales in all BUs, driven by strong pricing and FX, as well as portfolio effect
- Volumes declined, as demand slowed compared to good levels in the prior year quarter in Rhein Chemie and Polymer Additives, mitigated by improved volumes for Lubricants
- EBITDA pre supported by further price recovery and positive FX



Consumer Protection: Price and portfolio effect drive earnings



First contribution from IFF MC

[€ m]	Q3/2021	Q3/2022	Δ	9M 2021	9M 2022	Δ
Sales	412	662	61%	1.119	1.726	54%
EBITDA pre	66	110	67%	213	286	34%
Margin	16,0%	16,6%		19,0%	16,6%	
CAPEX	23	27	17%	53	86	62%

	 	Portfolio +34%
Q3 Sales	 otal -	⊦61 %

- Sales increase significantly driven by portfolio and successful pricing
- Volumes held back by longer than planned maintenance turnaround in BU F&F, improved volumes in Saltigo and BU LPT
- Strong EBITDA pre increase and slightly higher margin resulting from pricing and contribution from acquired businesses

P&L Q3: Earnings improved despite volume decline

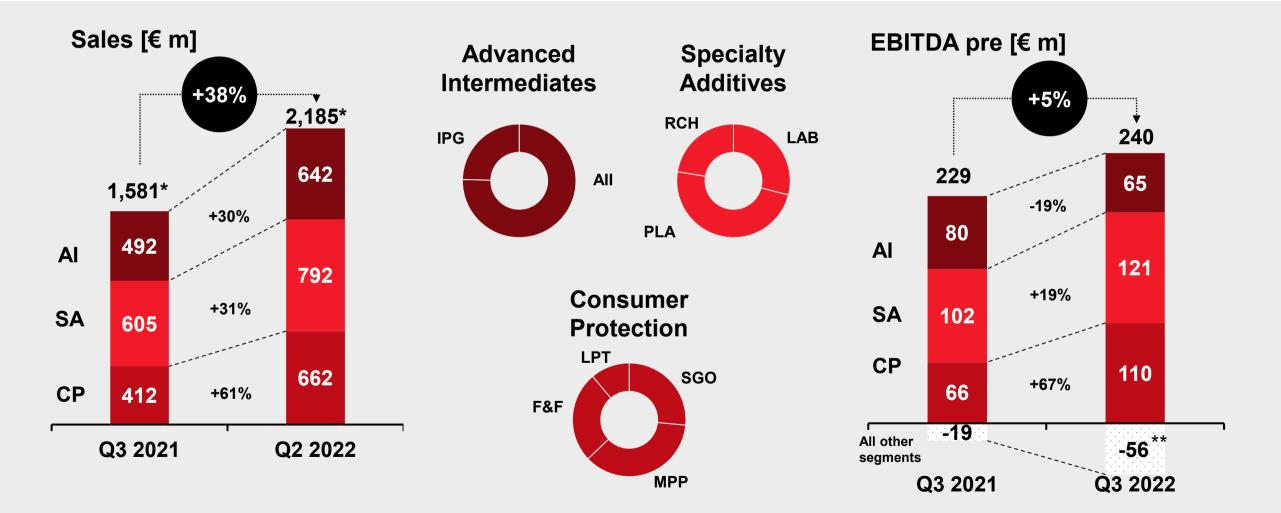


[€ m]*	Q3/2021		Q3/2022		yoy in %
Sales	1.581	(100%)	2.185	(100%)	38%
Cost of sales	-1.178	(-75%)	-1.658	(-76%)	41%
Selling	-209	(-13%)	-296	(-14%)	42%
G&A	-64	(-4%)	-78	(-4%)	22%
R&D	-25	(-2%)	-26	(-1%)	4%
Financial result	-10		54		>100%
Net Income (cont.)	40	(3%)	84	(4%)	>100%
EPS pre (cont.)	1,09		0,97		-11%
EBITDA	188	(12%)	206	(9%)	10%
thereof except.	-41	(-3%)	-34	(-2%)	-17%
EBITDA pre except.	229	(14.5%)	240	(11%)	5%

- Successful pass-through of increased raw material and energy costs. However, margin impacted by volume decline and arithmetic effect
- Rising selling expenses result from ongoing higher freight costs and portfolio effect
- Increased G&A due to portfolio and FX effect
- Financial result includes positive exceptional gain from settlement of interest rate hedge for maturing bond

Q3 2022: Strong earnings increase in Consumer Protection and Specialty Additives



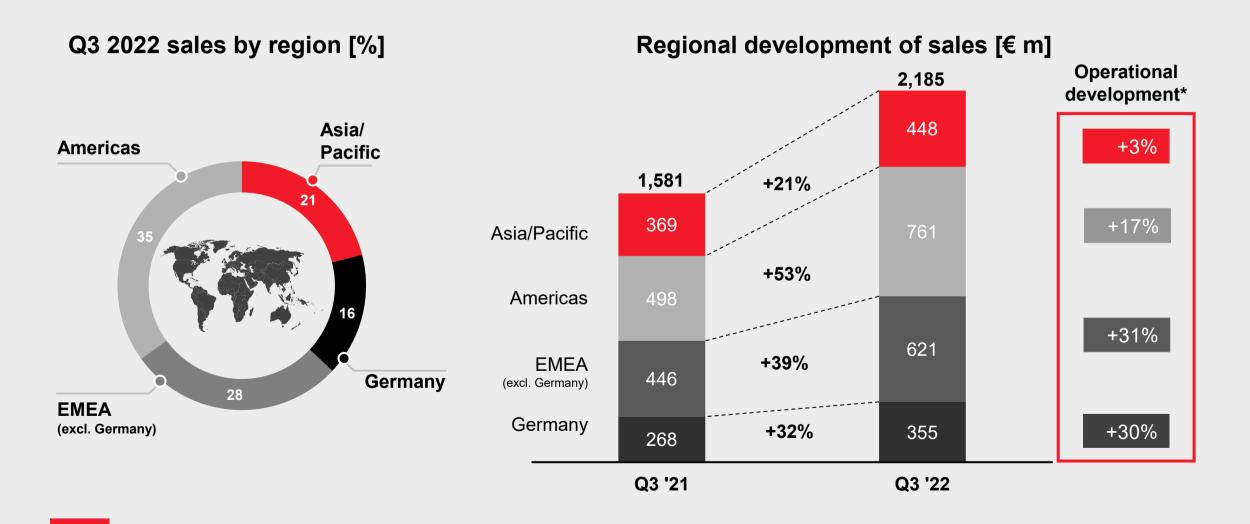


* Total group sales including reconciliation

60

** Lower result due to hedging, inflated costs due to higher USD and cessation of TSA for remnant costs





Operating cash flow impacted by working capital increase

[€ m]*	Q3/2021	Q3/2022	Δ
Profit before tax	59	120	61
Financial (gain) losses	4	-66	-70
Income taxes paid	18	-28	-46
Change in working capital	-156	-124	32
Operating cash flow	111	38	-73
Investing cash flow	-645	-207	438
thereof capex	-98	-98	0
Financing cash flow	-12	54	66



- Financial (gain) losses reflect cash effect from settlement of interest rate hedges (€83 m) which is not part of operating but financing cash flow
- Income tax swing because of reimbursement in 2021
- Change in working capital driven by price and typical seasonal volume effect
 mitigated by factoring (~€39 m)
- CAPEX on prior year level

Portfolio and FX effects reflected in balance sheet items





- Increase in total assets mainly driven by portfolio effect (IFF MC) and FX
- Higher equity reflects positive net income and OCI effects (mainly FX and pensions)
- Higher financial debt driven by payment of purchase price of IFF MC
- Reduced pension provisions due to interest rate increases
- Increase in working capital results from portfolio effect, inflated input costs and FX effect

1 BU HPM accounted as "discontinued operations": Assets & related liabilities of BU HPM summarized in one line item only and no longer included in presented line items (except total assets, equity)

2 Including cash, cash equivalents, near cash assets, short-term money market investments

3 Days sales of inventory / sales outstanding calculated from quarterly sales

63

LANXESS is ready to deliver!





Portfolio sharpened, champions established: Ready to deliver !

LANXESS significantly improved across various dimensions

Years to come: Harvesting synergies and delivering on improved earnings and margin potential



Contact details Investor Relations







Eva Frerker

Head of Investor Relations

Tel.: +49 221 8885 5249

Fax.: +49 221 8885 4944

Mob.: +49 151 7461 2969

E-Mail: eva.frerker@lanxess.com





Tel.: +49 221 8885 1035 Fax.: +49 221 8885 4944 Mob.: +49 151 7461 2789 E-Mail: anja.siehler@lanxess.com



Markus Sieben Institutional Investors / Analysts

Tel.: +49 221 8885 7344 Fax.: +49 221 8885 4944 Mob.: +49 151 7461 2913 E-Mail: markus.sieben@lanxess.com



Mirjam Reetz ESG & Retail Investors

Tel.: +49 221 8885 1272 Fax.: +49 221 8885 4944 Mob.: +49 151 7461 3158 E-Mail: mirjam.reetz@lanxess.com

Oliver Stratmann Head of Treasury & Investor Relations

Tel.: +49 221 8885 9611 Fax.: +49 221 8885 4944 Mob.: +49 175 304 9611 E-Mail: oliver.stratmann@lanxess.com



